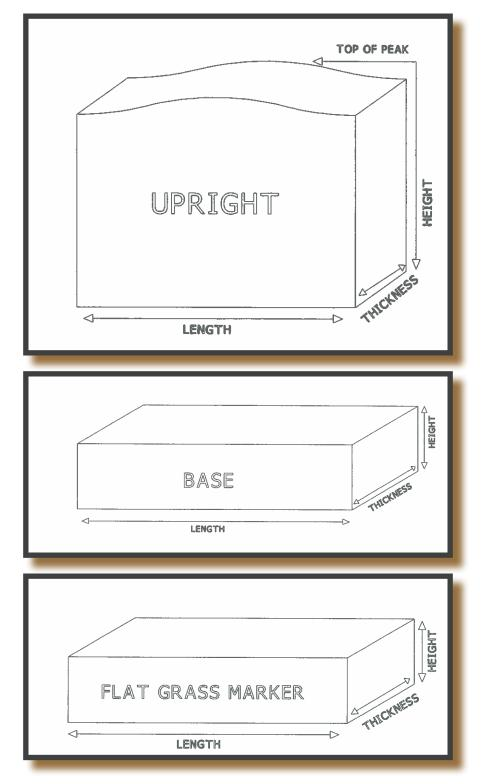
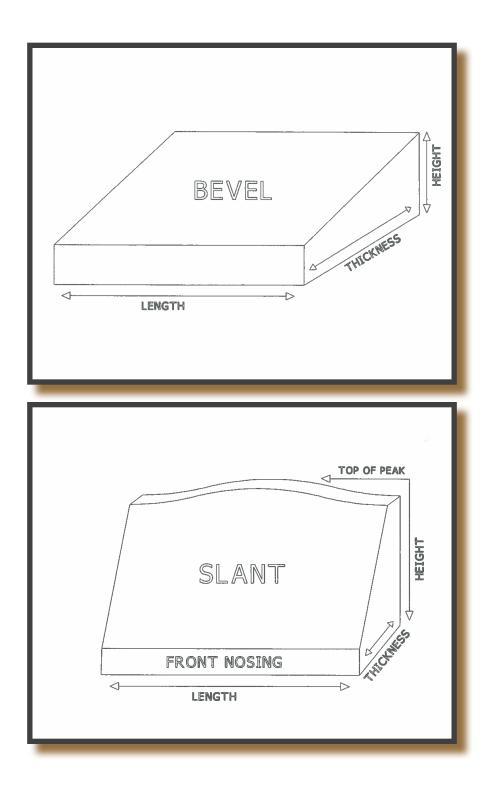


Measuring Monuments





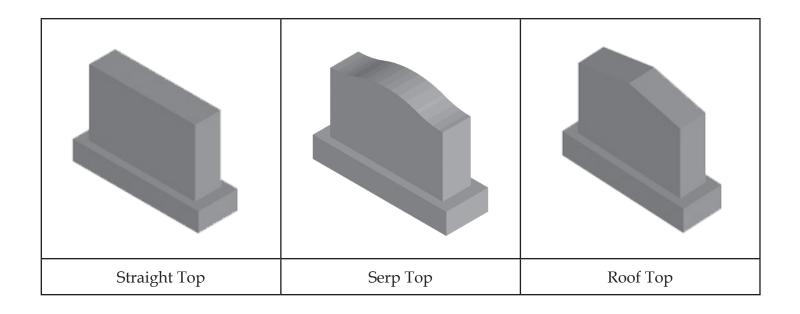
Measuring Monuments

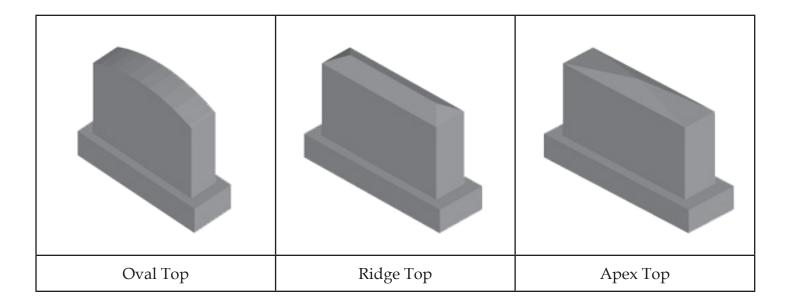




Monument Top Shapes

The two most common cuts are the straight and serp tops. Tops can also be cut with an oval, roof, ridge, and apex shape.

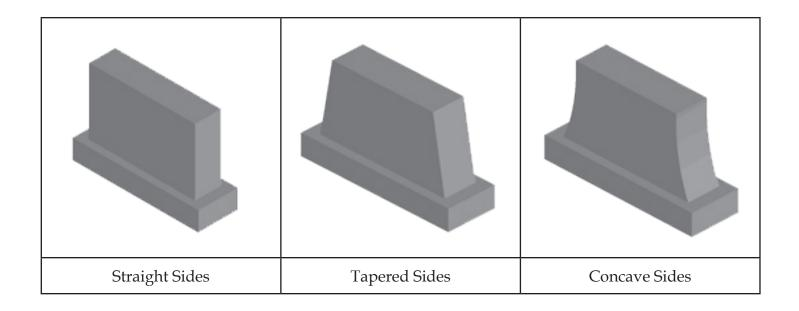


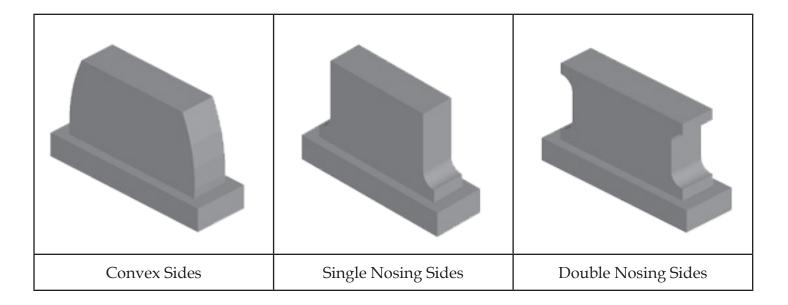




Monument Side Shapes

Sides are usually cut straight although a cost effective alternative is the tapered end option. Specialty cuts include the convex, concave, single nosing, and double nosing end.

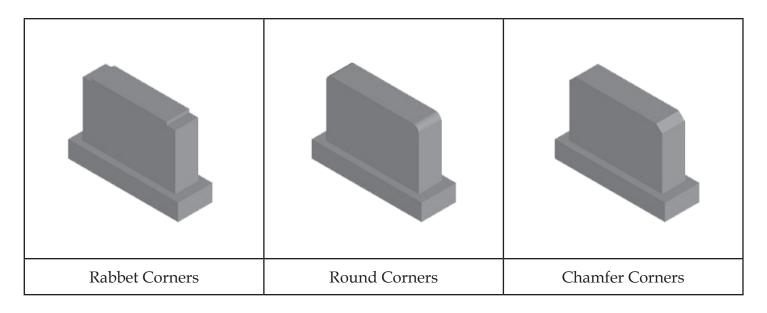


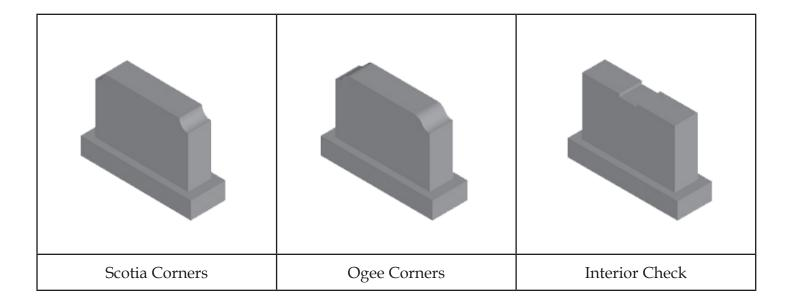




Upright Monument Accents

After selecting the top and side cuts, there are several additional options you can select as accents. The two top corners are often cut with a round, chamfer, Scotia, ogee, rabbet, check, or a simple margin accent. These options look very attractive when combined with a straight polished top. All accents are sized according to the dimensions of the monument.

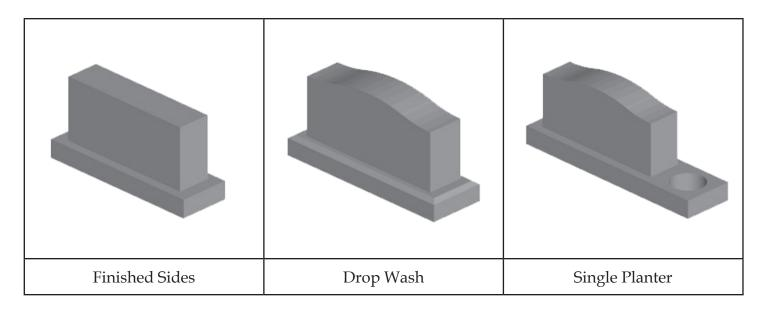


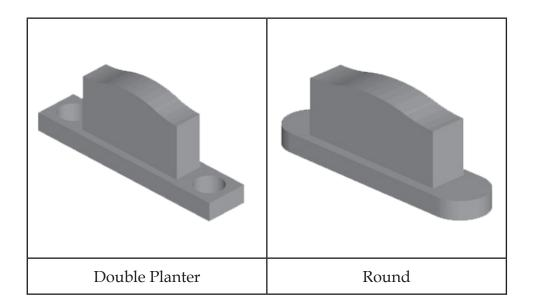




Base Monument Accents

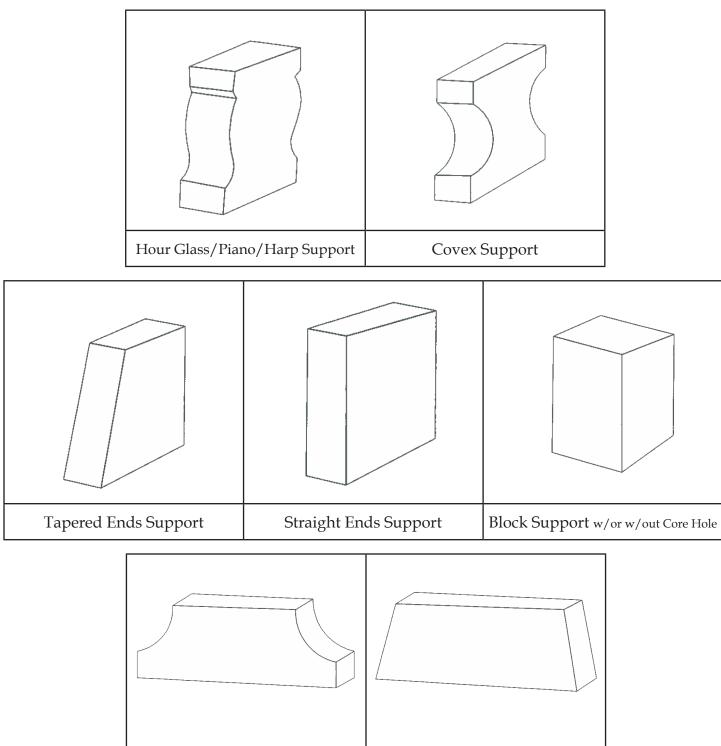
After selecting the top and side cuts, there are several additional options you can select as accents. The two top corners are often cut with a round, chamfer, Scotia, ogee, rabbet, check, or a simple margin accent. These options look very attractive when combined with a straight polished top. All accents are sized according to the dimensions of the monument.







Bench Support Shapes

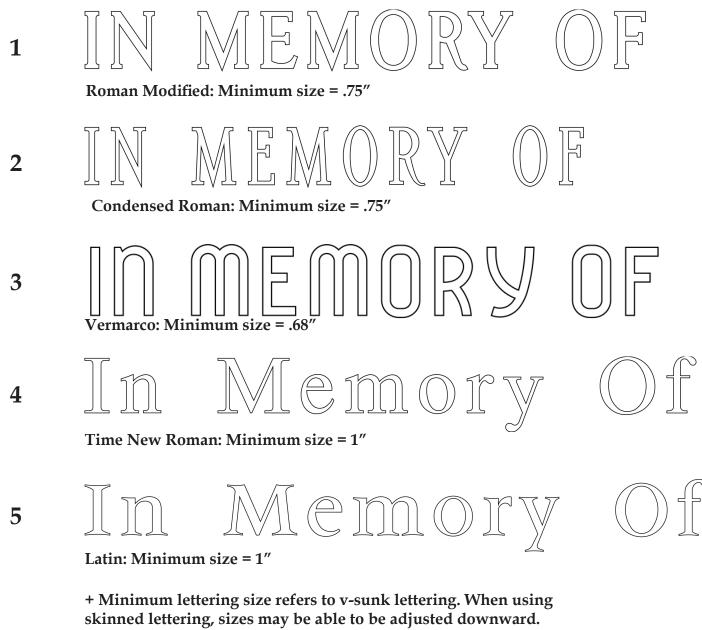


Tapered Pedestal

Convex Pedestal Support



Font Options



- + Minimum lettering sizes do not apply to laser lettering.
- + Most sandblast fonts can be outlined with a .09 v-sunk line



Font Options



+ Minimum lettering size refers to v-sunk lettering. When using skinned lettering, sizes may be able to be adjusted downward.
+ Minimum lettering sizes do not apply to laser lettering.

+ Most sandblast fonts can be outlined with a .09 v-sunk line



Recommended Engraving

Granite Color	1st Recommended Engraving	2nd Recommended Engraving	3rd Recommended Engraving
Blue Pearl	Skin Sunk White Litho	V-Sunk, Frosted Panel Gray Litho	
Catseye	V-Sunk, Frosted Panel Gray Litho	Skin Sunk White Highlight	
Coral Blue	V-Sunk, Frosted Panel Gray Litho	Skin Sunk White Highlight	
Dark Mahogany	V-Sunk, Frosted Panel Gray Litho	Skin Sunk White Highlight	
Evergreen	Skin Sunk White Litho	V-Sunk, Frosted Panel Gray Litho	
FM Dark Gray	V-Sunk, Frosted Panel Gray Litho	V-sunk Black Litho	Skin Sunk White Highlight
FM Light Gray	V-Sunk, Frosted Panel Gray Litho	V-sunk Black Litho	U-Sunk Black Litho



Recommended Engraving

Granite Color	1st Recommended Engraving	2nd Recommended Engraving	3rd Recommended Engraving
Imperial Pink	V-Sunk, Frosted Panel Gray Litho	Skin Sunk White Litho	
India Red	V-Sunk, Frosted Panel Gray Litho or Black Litho	Skin Sunk White Highlight or White Litho	
Light Mahogany	V-Sunk, Frosted Panel Gray Litho	V-Sunk Black Litho	U-Sunk Black Litho
Morning Rose	V-Sunk, Frosted Panel Gray Litho	Skin Sunk White Litho	
Paradisio	V-Sunk, Frosted Panel Gray Litho or Black Litho	Skin Sunk White Highlight or White Litho	
Premium Black	Skin Sunk White Highlight or White Litho	V-Sunk, Frosted Panel Gray Litho or Black Litho	
Sierra White	V-Sunk, Frosted Panel Gray Litho	V-Sunk Black Litho	